







BAMZO


# Instructions

- 1 Cut out the cards (ask and adult to help you)
- 2 Fold each card in half along the black line
- 3 Stick the two sides together so that the card has a front and a back
- 4 Download the rule cards from the CBBC website to find out how to play





cut along dotted lines



cut along dotted lines

cut along dotted lines











- 1 Cut out the cards (ask and adult to help you)
- 2 Fold each card in half along the black line
- 3 Stick the two sides together so that the card has a front and a back
- 4 Download the rule cards from the CBBC website to find out how to play







cut along dotted lines

cut along dotted lines

cut along dotted lines














- 1 Cut out the cards (ask and adult to help you)
- 2 Fold each card in half along the black line
- 3 Stick the two sides together so that the card has a front and a back
- 4 Download the rule cards from the CBBC website to find out how to play



cut along dotted lines

cut along dotted lines

cut along dotted lines









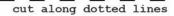


- and adult to help you)
- 2 Fold each card in half along the black line
- 3 Stick the two sides together so that the card has a front and a back
- 4 Download the rule cards from the CBBC website to find out how to play



cut along dotted lines
















- 1 Cut out the cards (ask
  and adult to help you)
- 2 Fold each card in half
  along the black line
- 3 Stick the two sides
  together so that the card
  has a front and a back
- 4 Download the rule cards from the CBBC website to find out how to play





cut along dotted lines



cut along dotted lines

cut along dotted lines











cut along dotted lines





# Instructions

- 1 Cut out the cards (ask
  and adult to help you)
- 2 Fold each card in half
  along the black line
- 3 Stick the two sides
  together so that the card
  has a front and a back
- 4 Download the rule cards from the CBBC website to find out how to play





cut along dotted lines

cut along dotted lines







73

55

39

Mean Green

Strength

Agility





# Instructions

- 1 Cut out the cards (ask and adult to help you)
- 2 Fold each card in half along the black line
- 3 Stick the two sides together so that the card has a front and a back
- 4 Download the rule cards from the CBBC website to find out how to play



cut along dotted lines



BBC © All rights reserved














- 1 Cut out the cards (ask and adult to help you)
- 2 Fold each card in half along the black line
- 3 Stick the two sides together so that the card has a front and a back
- 4 Download the rule cards from the CBBC website to find out how to play





cut along dotted lines

cut along dotted lines

BBC © All rights reserved











- 1 Cut out the cards (ask
  and adult to help you)
- 2 Fold each card in half
  along the black line
- 3 Stick the two sides
  together so that the card
  has a front and a back
- 4 Download the rule cards from the CBBC website to find out how to play





cut along dotted lines



cut along dotted lines

cut along dotted lines







Emperex

Speed

Strength

Agility

Body Parts

Fashion Sense





# Instructions

15


01

45

11

- 1 Cut out the cards (ask and adult to help you)
- 2 Fold each card in half along the black line
- 3 Stick the two sides together so that the card has a front and a back
- 4 Download the rule cards from the CBBC website to find out how to play





cut along dotted lines cut along dotted lines